

Energy & Weather Services

How Monitoring Services of Distributed Solar PV Production Benefits from Machine Learning

PV Systems Symposium 2019, Albuquerque (NM) Daniel Lassahn, Dr. Christian Kurz

DANIEL LASSAHN

- Energymeteorologist since 2016 and 24/7 Meteorologist
- M. Sc., Physics of the Earth and Atmosphere
- Hobby: Stormchasing
- Get in contact:

 Image: Get in contact:
 Image: Get in contact:
 Image: Get in contact:
 Image: Get in contact:
 Image: Get in contact:
 Image: Get in contact:
 Image: Get in contact:
 Image: Get in contact:
 Image: Get in contact:
 Image: Get in contact:
 Image: Get in contact:
 Image: Get in contact:
 Image: Get in contact:
 Image: Get in contact:
 Image: Get in contact:
 Image: Get in contact:
 Image: Get in contact:
 Image: Get in contact:
 Image: Get in contact:
 Image: Get in contact:
 Image: Get in contact:
 Image: Get in contact:
 Image: Get in contact:
 Image: Get in contact:
 Image: Get in contact:
 Image: Get in contact:
 Image: Get in contact:
 Image: Get in contact:
 Image: Get in contact:
 Image: Get in contact:
 Image: Get in contact:
 Image: Get in contact:
 Image: Get in contact:
 Image: Get in contact:
 Image: Get in contact:
 Image: Get in contact:
 Image: Get in contact:
 Image: Get in contact:
 Image: Get in contact:
 Image: Get in contact:
 Image: Get in contact:
 Image: Get in contact:
 Image: Get in contact:
 Image: Get in contact:
 Image: Get in contact:
 Image: Get in contact:
 Image: Get in contact:
 Image: Get in contact:
 Image: Get in contact:
 <thImage: Get in contact:</th>
 <th







Who we are? leader for pv monitoring & solar power forecast's



- First provider of online feed-in monitoring for grid operators worldwide
- More than 10 years of experience in grid forecasting
- Biggest data pool for the performance of PV systems worldwide
- > 46 000 pv systems worldwide equipped with meteocontrol's monitoring solutions

EXPERTS IN FORECASTING

MOTIVATION FOR ONLINE FEED-IN

AVAILABILITY

- Measurements are only available with a time delay

- Only a small amount

- Not reliable because no quality control of provided data

GRID STABILITY

- More accurate grid management with high amount of renewable feed-in

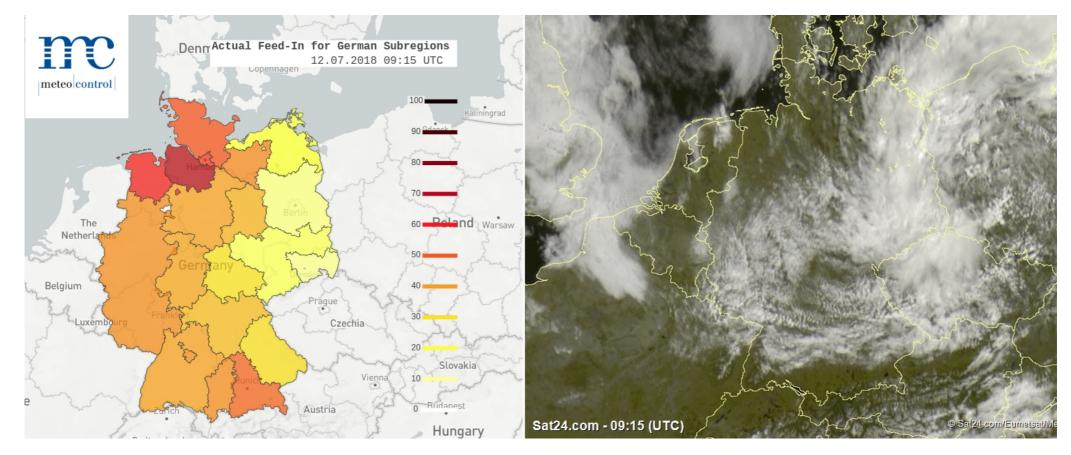
- Curtailment management

- More renewable energy is feed-in to the grid

SETTLEMENTS REGULATION

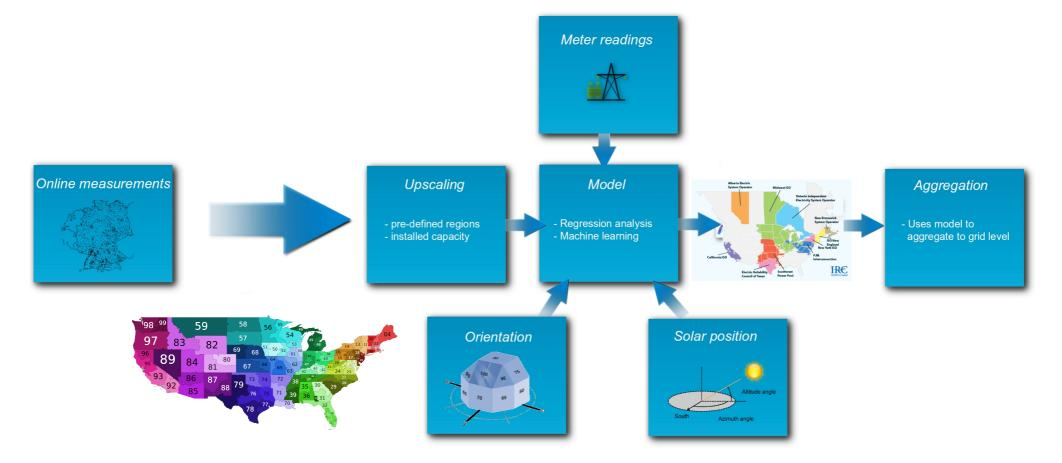
- Reliable data for spot markets
- State allowances (like EEG in Germany)

ONLINE FEED-IN ESTIMATION MONITORING OF DISTRIBUTED SOLAR ENERGY GENERATION

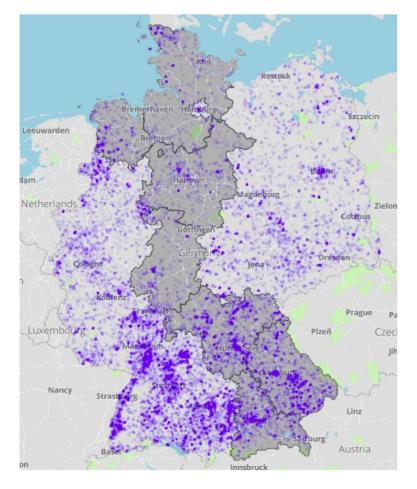


meteo control

ONLINE FEED-IN ESTIMATION MONITORING OF DISTRIBUTED SOLAR ENERGY GENERATION



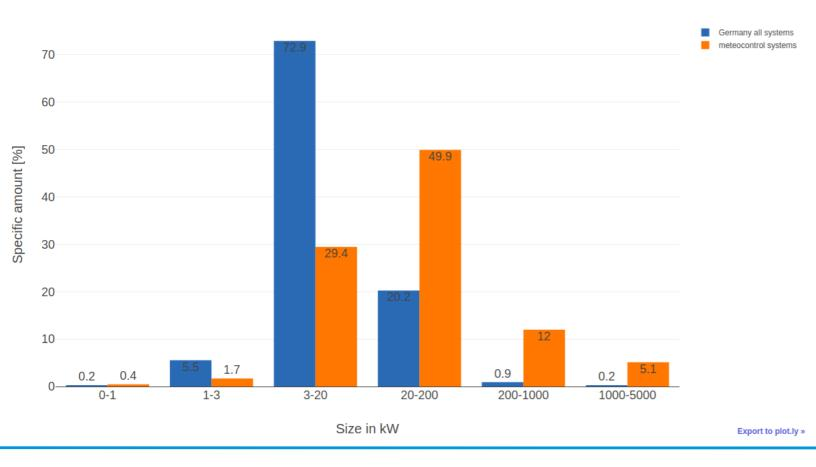
SYSTEMS IN MONITORING case study: Germany



- > 20 000 systems in monitoring
- Spatial representative measurement ensemble for germany

SYSTEMS IN MONITORING case study: Germany

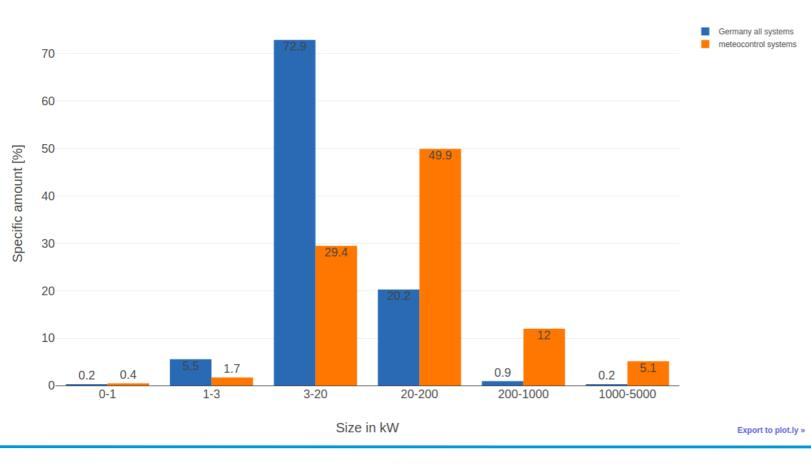
Size distribution of all PV systems against meteocontrol database



- > 20 000 systems in monitoring
- Spatial representative measurement ensemble for germany
- Difficult to find representative system configuration in measurement ensemble
- 1,5 Mio systems in germany
- ~ 80 % < 20 kW
- Btw.: Same for the USA dataset

SYSTEMS IN MONITORING case study: Germany

Size distribution of all PV systems against meteocontrol database



• > 20 000 systems in monitoring

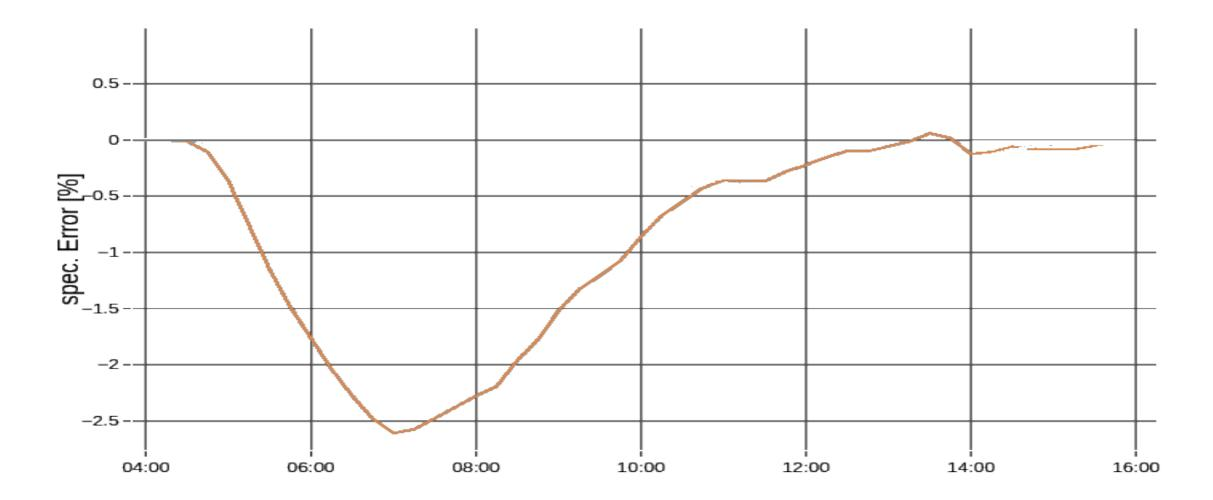
- Spatial representative measurement ensemble for germany
- Difficult to find representative system configuration in measurement ensemble
- 1,5 Mio systems in germany

~ 80 % < 20 kW

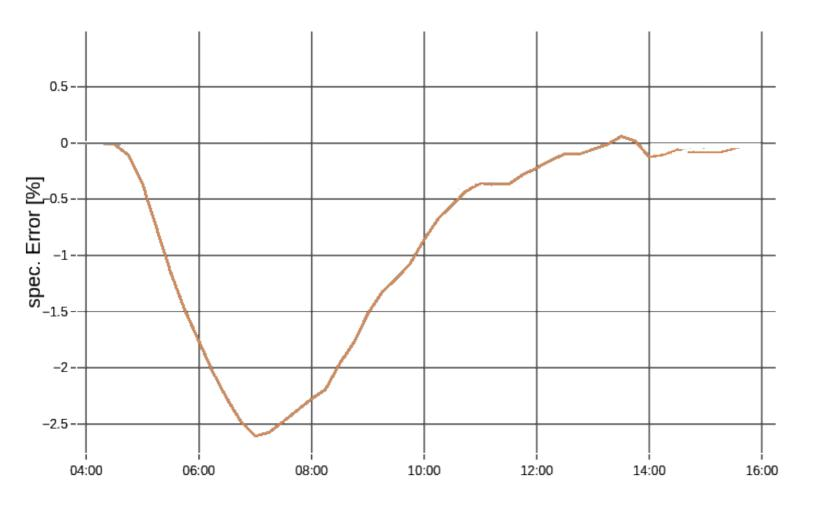
• *Btw.: Same for the USA dataset*

Yields in non-linear and diurnal errors after the upscaling process of power output measurements

BIAS BY TIME OF DAY OVER A MONTH



REQUIREMENTS TO THE ML MODEL



- Diurnal Error of estimation against Feed-In
- Feed-In: Target values provided by Tennet TSO with a time delay of ~2 months

Optimisation tool that considered the time of day and the solar cycle

ANALOG SAMPLING

$$||F_t, A_{t'}|| = \sum_{i=1}^{N_v} \frac{w_i}{\sigma_{f_i}} \sqrt{\sum_{j=-\tilde{t}}^{\tilde{t}} (F_{i,t+j} - A_{j,t'+j})^2}$$

- Novell approach to pre sample the trainings dataset
- Based on Analog Ensemble metric
- Builds up a ranking for most similar datapoints with regards to the input feature Nv
- Combined with classical k-nearest neighbours method and a linear regression from scikit-learn

ANALOG SAMPLING

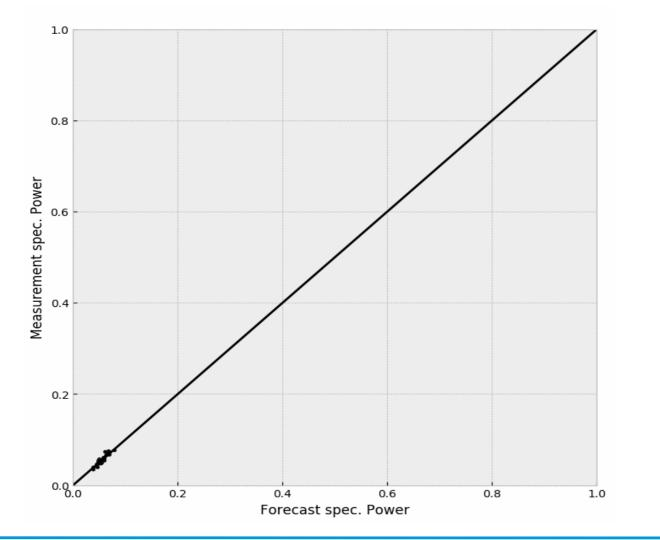
$$||F_t, A_{t'}|| = \sum_{i=1}^{N_v} \frac{w_i}{\sigma_{f_i}} \sqrt{\sum_{j=-\tilde{t}}^{\tilde{t}} (F_{i,t+j} - A_{j,t'+j})^2}$$

- Novell approach to pre sample the trainings dataset
- Based on Analog Ensemble metric
- Builds up a ranking for most similar datapoints with regards to the input feature Nv
- Combined with classical k-nearest neighbours method and a linear regression from scikit-learn

Assumption:

n-nearest datapoints having the same error charateristics

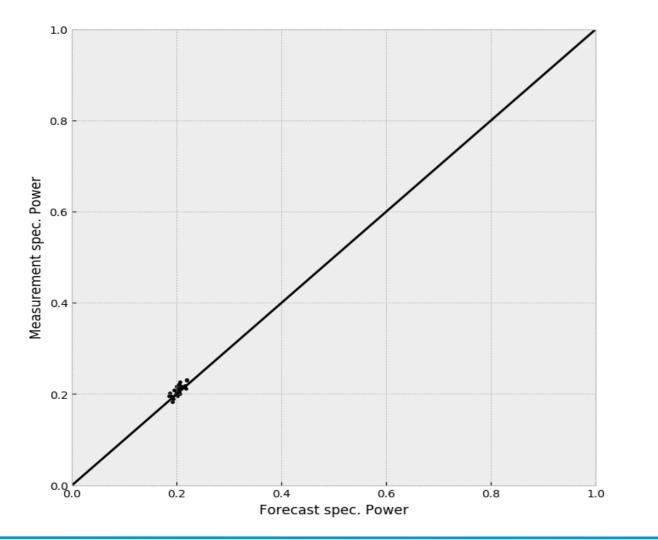
ANALOG SAMPLING



- Novell approach to pre sample the trainings dataset
- Based on Analog Ensemble metric
- Builds up a ranking for most similar datapoints with regards to the input feature Nv
- Combined with classical k-nearest neighbours method and a linear regression from scikit-learn

- Training: February 2018 February 2019
- Evaluation: March 2019
- Power and Solar position as input feature

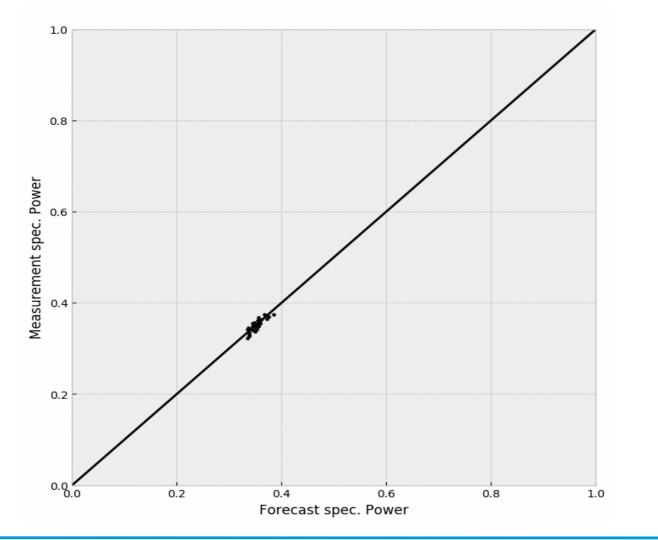
ANALOG SAMPLING



- Novell approach to pre sample the trainings dataset
- Based on Analog Ensemble metric
- Builds up a ranking for most similar datapoints with regards to the input feature Nv
- Combined with classical k-nearest neighbours method and a linear regression from scikit-learn

- Training: February 2018 February 2019
- Evaluation: March 2019
- Power and Solar position as input feature

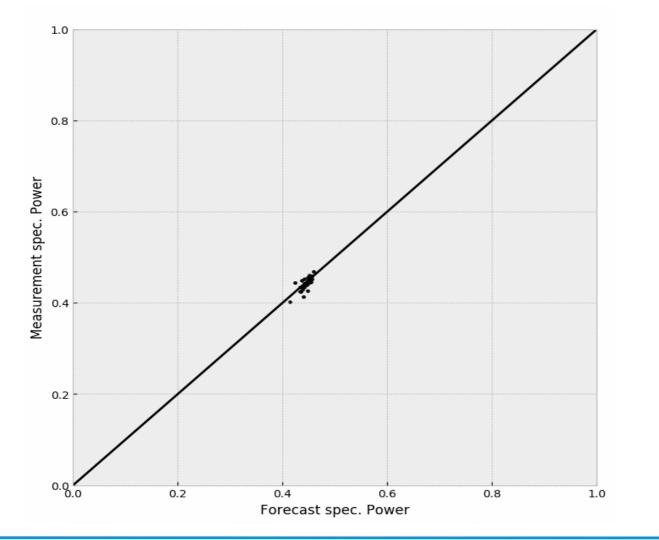
ANALOG SAMPLING



- Novell approach to pre sample the trainings dataset
- Based on Analog Ensemble metric
- Builds up a ranking for most similar datapoints with regards to the input feature Nv
- Combined with classical k-nearest neighbours method and a linear regression from scikit-learn

- Training: February 2018 February 2019
- Evaluation: March 2019
- Power and Solar position as input feature

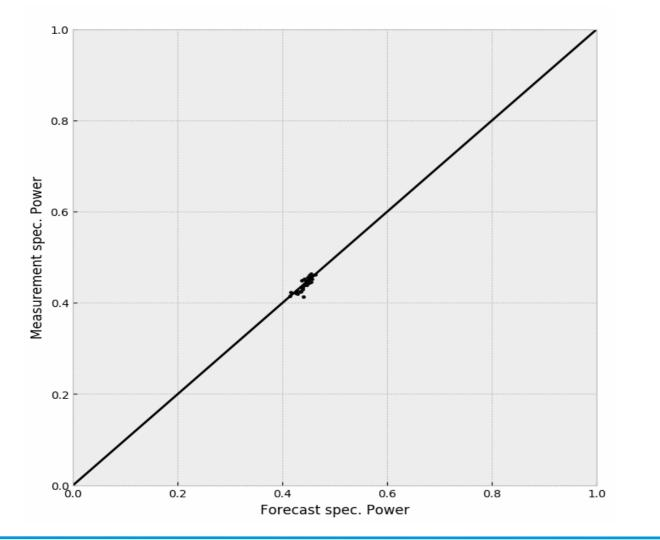
ANALOG SAMPLING



- Novell approach to pre sample the trainings dataset
- Based on Analog Ensemble metric
- Builds up a ranking for most similar datapoints with regards to the input feature Nv
- Combined with classical k-nearest neighbours method and a linear regression from scikit-learn

- Training: February 2018 February 2019
- Evaluation: March 2019
- Power and Solar position as input feature

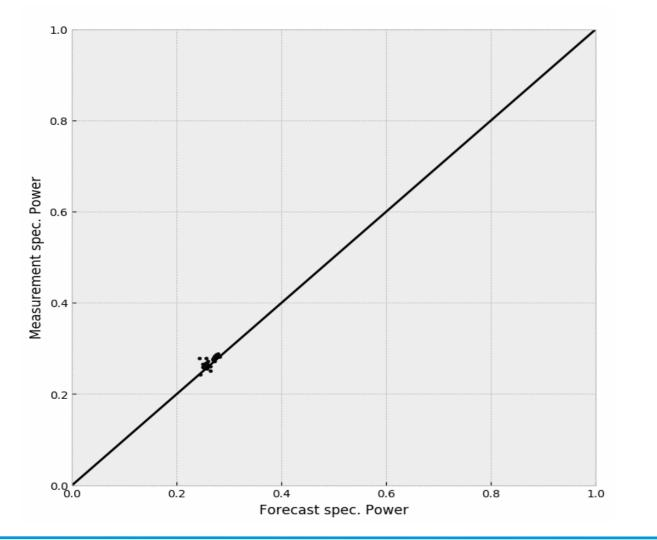
ANALOG SAMPLING



- Novell approach to pre sample the trainings dataset
- Based on Analog Ensemble metric
- Builds up a ranking for most similar datapoints with regards to the input feature Nv
- Combined with classical k-nearest neighbours method and a linear regression from scikit-learn

- Training: February 2018 February 2019
- Evaluation: March 2019
- Power and Solar position as input feature

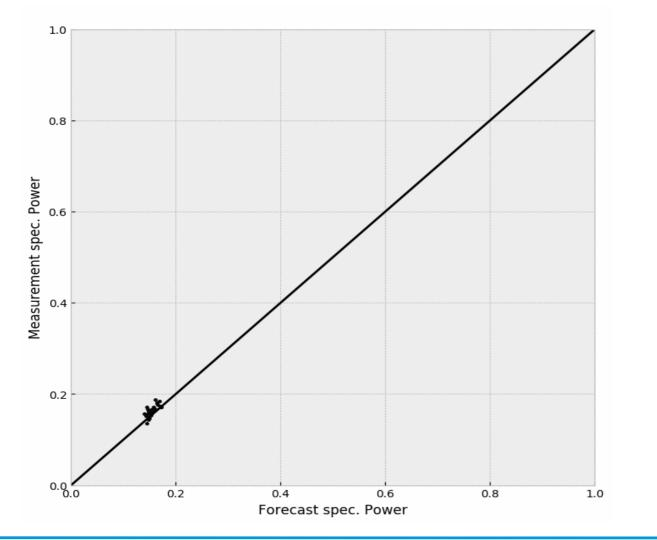
ANALOG SAMPLING



- Novell approach to pre sample the trainings dataset
- Based on Analog Ensemble metric
- Builds up a ranking for most similar datapoints with regards to the input feature Nv
- Combined with classical k-nearest neighbours method and a linear regression from scikit-learn

- Training: February 2018 February 2019
- Evaluation: March 2019
- Power and Solar position as input feature

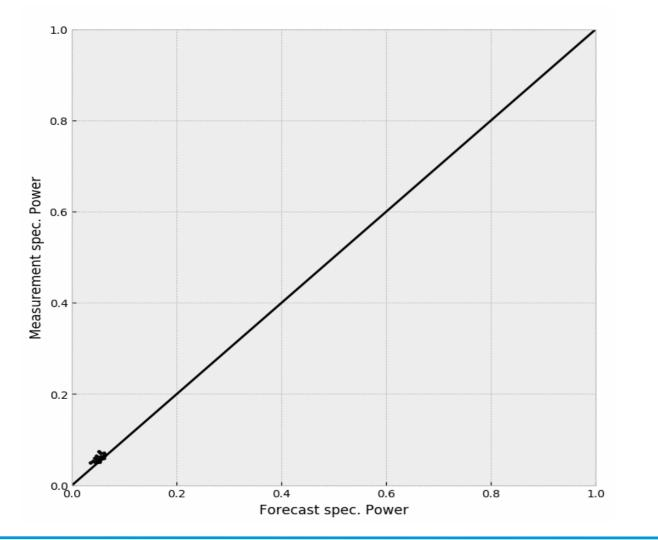
ANALOG SAMPLING



- Novell approach to pre sample the trainings dataset
- Based on Analog Ensemble metric
- Builds up a ranking for most similar datapoints with regards to the input feature Nv
- Combined with classical k-nearest neighbours method and a linear regression from scikit-learn

- Training: February 2018 February 2019
- Evaluation: March 2019
- Power and Solar position as input feature

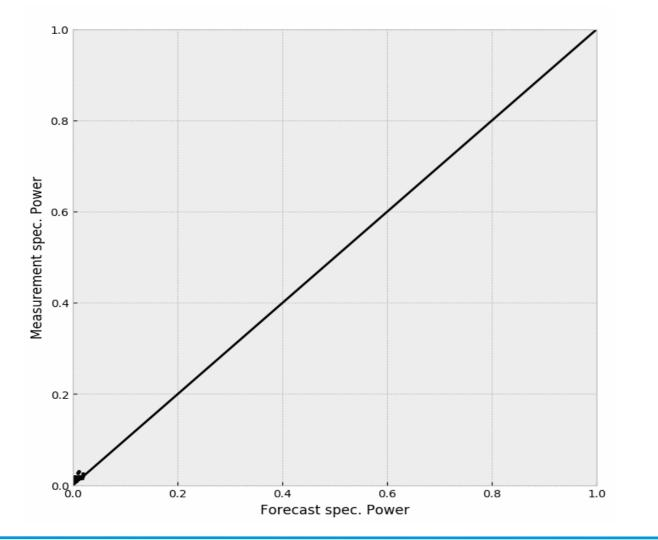
ANALOG SAMPLING



- Novell approach to pre sample the trainings dataset
- Based on Analog Ensemble metric
- Builds up a ranking for most similar datapoints with regards to the input feature Nv
- Combined with classical k-nearest neighbours method and a linear regression from scikit-learn

- Training: February 2018 February 2019
- Evaluation: March 2019
- Power and Solar position as input feature


ANALOG SAMPLING



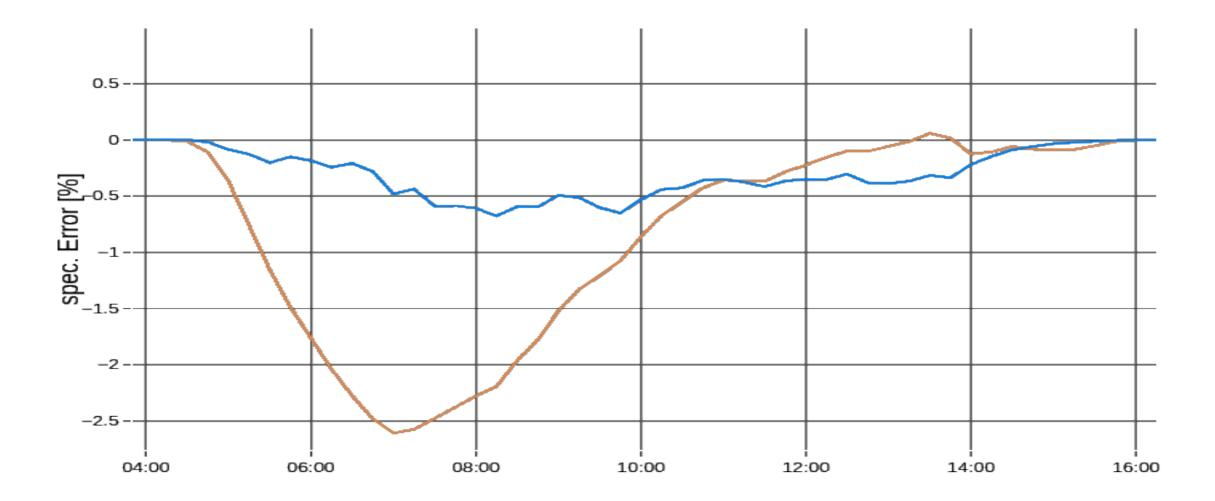
- Novell approach to pre sample the trainings dataset
- Based on Analog Ensemble metric
- Builds up a ranking for most similar datapoints with regards to the input feature Nv
- Combined with classical k-nearest neighbours method and a linear regression from scikit-learn

- Training: February 2018 February 2019
- Evaluation: March 2019
- Power and Solar position as input feature

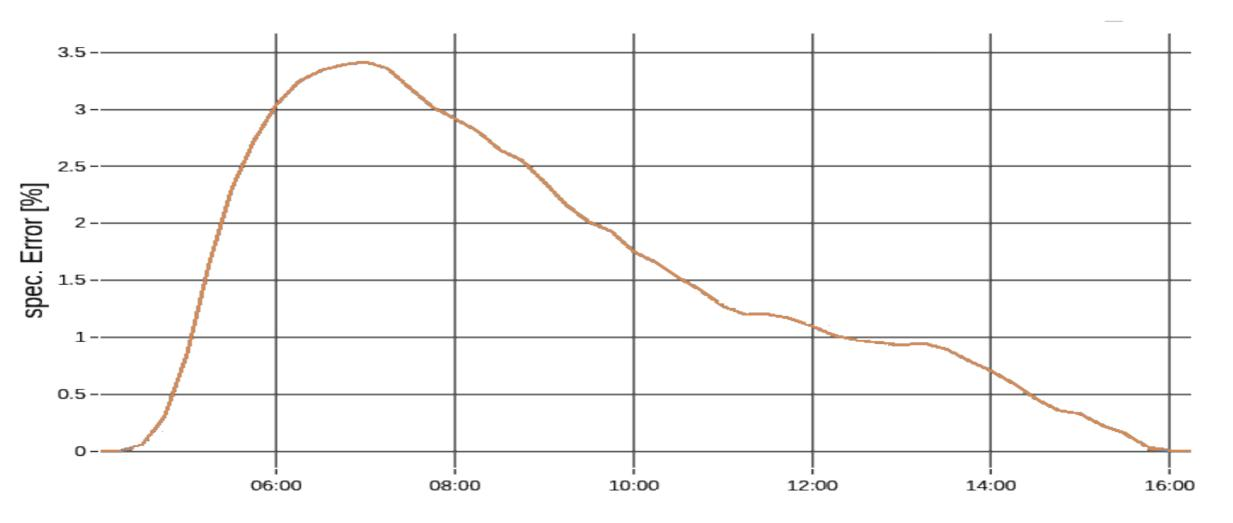
BIAS BY TIME OF DAY OVER A MONTH



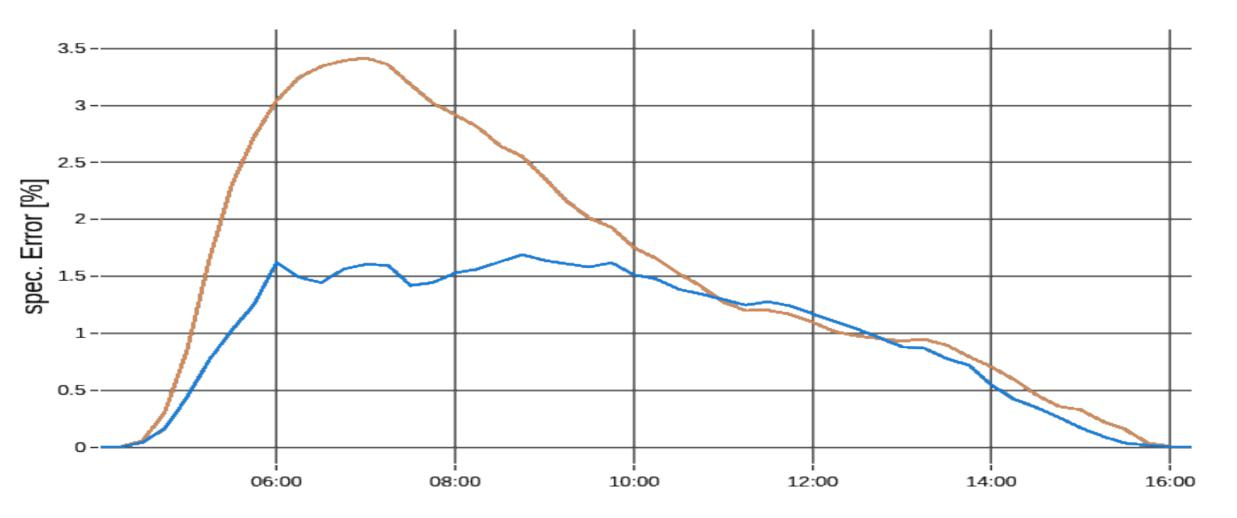
BIAS BY TIME OF DAY OVER A MONTH



RMSE BY TIME OF DAY OVER A MONTH

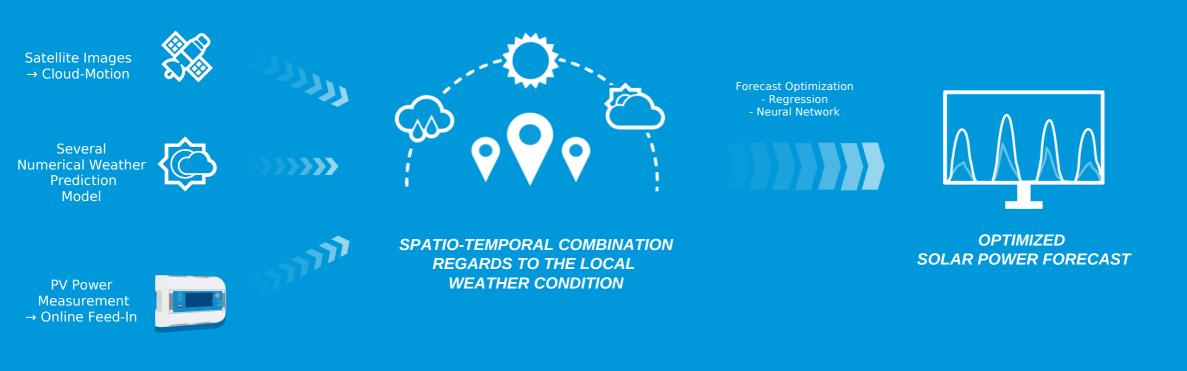


RMSE BY TIME OF DAY OVER A MONTH

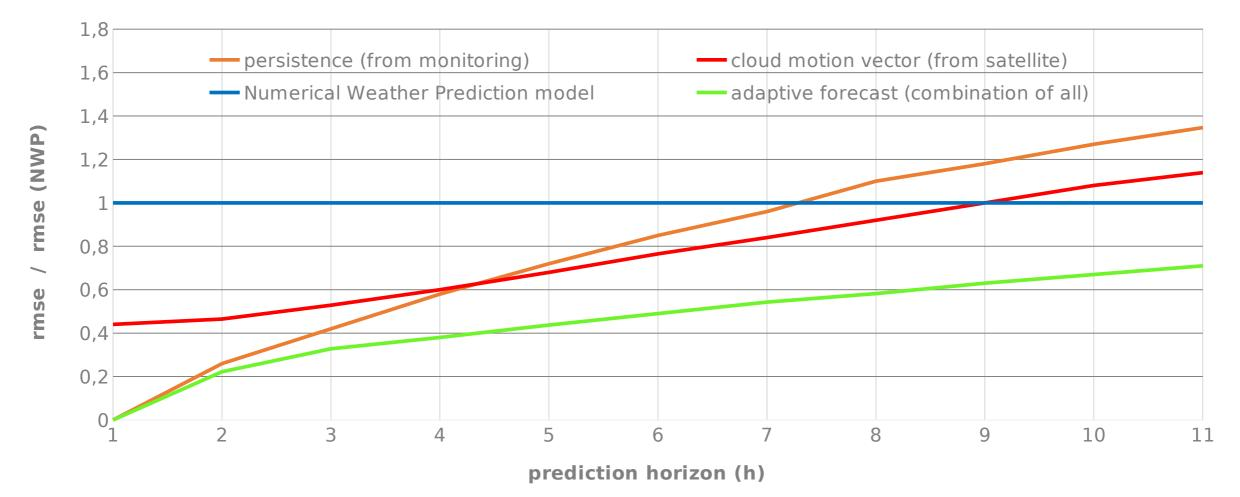




HYBRID SOLAR POWER FORECAST MODEL



RESULT OF THE COMBINATION MODEL



meteo control

Energy & Weather Services

meteocontrol GmbH Spicherer Straße 48 | 86157 Augsburg Telefon +49 (0)821 34666-0 info@meteocontrol.de | www.meteocontrol.de

Urheberrechte:

Copyright meteocontrol GmbH, Augsburg (Deutschland). Alle Rechte vorbehalten. Text, Bilder, Grafiken sowie deren Anordnung unterliegen dem Schutz des Urheberrechts und anderer Schutzgesetze. Sie dürfen nicht ohne die Zustimmung der meteocontrol GmbH zu kommerziellen Zwecken kopiert, verbreitet, verändert oder Dritten zugänglich gemacht werden. Wir weisen daraufhin, dass die Bilder teilweise dem Urheberrecht Dritter unterliegen.